

An analysis of DITL root data and comparison with JP data



Abstract

- The number and characteristics of full resolvers are presumed in analyzing DITL data and JP packet capture data.
- This report presents number of IP addresses which send:
 - root DNSKEY queries
 - EDNS0 queries, DO=1 queries
 - non-exististent name queries
 - updates, JP domainname queries and others.
- Then, it compares root data and JP data.



Datasets and analysis method



DNS-OARC Root Datasets

- "A Day in the Life of the Internet" (DITL) is a largescale data collection project undertaken by CAIDA and DNS-OARC every year since 2006.
 - https://www.dns-oarc.net/ditl/2011/
 - 50 hours packet capture at root DNS servers and other DNS servers (48hours are used by this analysis)
 - Source IP addresses of i.root-servers.net data are anonymized

Year	Start(UTC)	End	Analyzed data from
2011	Apr 12 1200	Apr 14 1200	a,c,d,e,f,h,j,k,l,m (10/13)
2012	Apr 17 1200	Apr 19 1200	a,c,e,f,h,j,k,l,m (9/13)
2013	May28 1200	May30 1200	a,c,d,e,f,h,j,k,l,m (10/13)



JP datasets

- JP has 1,349,059 registered domain names (on Oct.1, 2013)
- JP DNS servers serve 1.6 billion queries per day
- Two datasets
 - Packet captures of all JP DNS servers, around the same time as DNS-OARC DITL event (and more)
 - Query logs of 2 (a and g) JP DNS servers, every day, for 9 years

Name	Operator	Location	Address (IPv4:7, IPv6:6, total 13)	Capture
A.DNS.JP	JPRS	JP*2	203.119.1.1, 2001:dc4::1	Pcap/Log
B.DNS.JP	JPNIC	JP*1	202.12.30.131, 2001:dc2::1	Pcap
C.DNS.JP	JPRS	Worldwide	156.154.100.5, 2001:502:ad09::5	Pcap
D.DNS.JP	IIJ	JP*2, US*2	210.138.175.244, 2001:240::53	Pcap
E.DNS.JP	WIDE	JP*1,US*1,	192.50.43.53, 2001:200:c000::35	Pcap
		FR*1		
F.DNS.JP	NII	JP*1	150.100.6.8, 2001:2f8:0:100::153	Pcap
G.DNS.JP	JPRS	JP*1	203.119.40.1	Pcap/Log



Analysis method

- Newly developed C program reads pcap files
- It counts number of some kind of queries per each IP address
 - All queries, RD=0 queries, EDNS0 queries,
 - DO queries, name error queries,
 - "." DNSKEY queries (RD=0), "." NS queries,
 - "." Queries, UDP checksum off queries



Example of temporary output

- I,JP,183.xxx.yyy.zzz,6100,f7bf7ac13fec5289,17 7,177,1,3,11,0,4,1,0,0,177,177,4096,0
 - It's one of my private validators
 - The address sent com, net, org, arpa, info, gov, biz, jp, cn, ru, uk, de, br, nl, au, pl, tw, kr, ca, eu, fr, ... queries to root (64bit variable can hold 64 TLDs)
 - Total 177 queries, RD0 177 in 48 hours
 - non-existent TLD query 1,
 - Root DNSKEY 3, Root NS 11, Root other 0,
 - Signed TLD DS 4, Unsigned TLD DS 1,
 - Non-existent TLD DS 0, Update 0
 - EDNS0 177, DO set 177 (equal to total queries)
 - EDNS0 UDP size 4096
 - UDP checksum off queries 0



Results



Details of 2013 Root Dataset 1

Total pcap entries	29,127,178,041	
IPv4 header checksum error	43,147,205	0.15%
IP length mismatch	188,779	0.00%
UDP	28,117,508,190	96.53%
TCP	138,665,005	0.48%
DNS queries	28,197,821,558	96.81%
Parsed DNS queries (Filtered)	27,771,861,108	95.35%

TCP ratio: 0.49% TCP/(TCP+UDP)

Filter

- Eliminates the destination address is not the root server's address
- Ignore private addresses and link local addresses



Details of 2013 Root Dataset 2

Root	Number of IP addresses	Number of Queries (billion)	Hours
А	5,590,383	3.2	48
С	4,396,938	3.6	48
D	1,259,358	1.0	21.625
E	1,106,155	0.6	45.183
F	3,538,453	2.9	48
Н	3,966,149	2.4	48
J	4,191,718	3.8	48
K	4,328,826	3.6	48
L	2,613,861	3.6	48
M	4,354,599	3.0	48
Total	8,547,065	27.8	

Number of IP addrs seen at root 48h



Year	2011		2012		2013	
Data from	10 roc	ot	9 root		10 roo	t
Total	7,591,031	100%	8,989,786	100%	8,547,065	100%
RD0	5,846,612	77.0%	5,859,493	65.2%	6,081,035	71.1%
EDNS0	2,340,543	30.8%	2,906,287	32.3%	3,572,804	41.8%
DO=1	2,018,839	26.6%	2,621,660	29.2%	3,283,728	38.4%
Update	105,131	1.4%	138,778	1.5%	228,633	2.7%
Update Only	71,972	0.9%	99,902	1.1%	179,874	2.1%
Non-existent TLD	2,606,340	34.3%	2,641,072	29.4%	2,619,836	30.7%
Existing TLD	7,361,794	97.0%	8,697,606	96.7%	8,142,126	95.3%
. NS	1,940,015	25.6%	1,871,995	20.8%	2,082,649	24.4%
. Only	26,877	0.4%	36,920	0.4%	105,784	1.2%
. DNSKEY (RD0)	14,092	0.2%	43,782	0.5%	269,390	3.2%
. DNSKEY . Only	571	0.0%	2,828	0.0%	64,612	0.8%

Number of IP addrs seen at root 48h



2011		2012		2013	
10 root		9 root		10 root	
7,591,031	100%	8,989,786	100%	8,547,065	100%
5,846,612	77.0%	5,859,493	65.2%	6,081,035	71.1%
2,340,543	30.8%	2,906,287	32.3%	3,572,804	41.8%
2,018,839	26.6%	2,621,660	29.2%	3,283,728	38.4%
105,131	1.4%	138,778	1.5%	228,633	2.7%
71,972	0.9%	99,902	1.1%	179,874	2.1%
	10 room 7,591,031 5,846,612 2,340,543 2,018,839 105,131	10 root 7,591,031 100% 5,846,612 77.0% 2,340,543 30.8% 2,018,839 26.6% 105,131 1.4%	10 root 9 root 7,591,031 100% 8,989,786 5,846,612 77.0% 5,859,493 2,340,543 30.8% 2,906,287 2,018,839 26.6% 2,621,660 105,131 1.4% 138,778	10 root 7,591,031 100% 8,989,786 100% 5,846,612 77.0% 5,859,493 65.2% 2,340,543 30.8% 2,906,287 32.3% 2,018,839 26.6% 2,621,660 29.2% 105,131 1.4% 138,778 1.5%	10 root 9 root 10 root 7,591,031 100% 8,989,786 100% 8,547,065 5,846,612 77.0% 5,859,493 65.2% 6,081,035 2,340,543 30.8% 2,906,287 32.3% 3,572,804 2,018,839 26.6% 2,621,660 29.2% 3,283,728 105,131 1.4% 138,778 1.5% 228,633

- •EDNS0 and DO support is spreading gradually. 30.8% to 41.8% and 26.6% to 38.4%
- •IP addresses which send UPDATEs are increasing !!! 1.4% to 2.7%
- •Some of them send UPDATE only. 0.9% to 2.1%

Number of IP addrs seen at root 48h



Year	2011		2012		2013	
Data from	10 root		9 root		10 root	
Total	7,591,031	100%	8,989,786	100%	8,547,065	100%

- About 30% of IP addresses send non-existent TLD queries
- About 24% of IP addresses send . NS (priming) queries
- Probable DNSSEC validators are increasing. 14,092 to 269,390
- However, some of them send "." query only 571 to 64,612
 RFC 5011 test? Configuration only?

<u> </u>	, -		- ,		7	
Non-existent TLD	2,606,340	34.3%	2,641,072	29.4%	2,619,836	30.7%
Existing TLD	7,361,794	97.0%	8,697,606	96.7%	8,142,126	95.3%
. NS	1,940,015	25.6%	1,871,995	20.8%	2,082,649	24.4%
. Only	26,877	0.4%	36,920	0.4%	105,784	1.2%
. DNSKEY (RD0)	14,092	0.2%	43,782	0.5%	269,390	3.2%
. DNSKEY . Only	571	0.0%	2,828	0.0%	64,612	0.8%



Number of queries at root, 2013, 48h

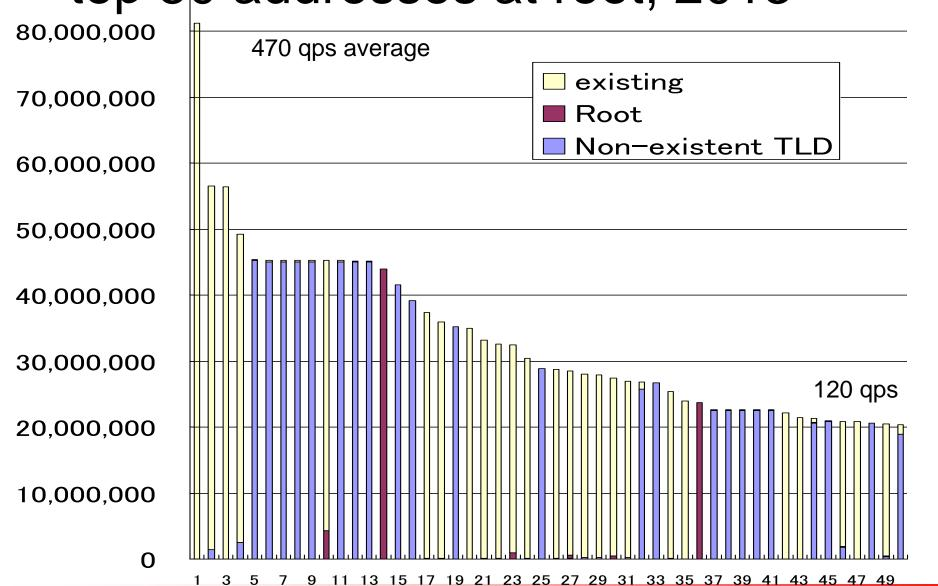
Kind of queries	IP addre	sses	Number of Queries	
Total	8,547,065	100%	2.78E+10	100%
RD0	6,081,035	71.15%	2.58E+10	92.79%
EDNS0	3,572,804	41.80%	1.95E+10	70.17%
DO=1	3,283,728	38.42%	1.89E+10	67.90%
Update	228,633	2.67%	7.05E+07	0.25%
Update Only	179,874	2.10%	3.99E+07	0.14%
Non-existent TLD	2,619,836	30.65%	1.17E+10	42.27%
Existing TLD	8,142,126	95.26%	1.52E+10	54.68%
. NS	2,082,649	24.37%	6.47E+08	2.33%
. Only	105,784	1.24%	6.25E+07	0.23%
. DNSKEY (RD0)	269,390	3.15%	8.50E+06	0.03%

14

Number of queries send from each address, JPRS at root, 48 hours 2011 total 100,000,000 2012 total **2013 total** 10,000,000 2013 IPv6 1,000,000 Double logarithmic chart Horizontal axis: Ranking of 100,000 IP addresses Vertical axis: Num. of queries 10,000 Reasonable resolvers? 1000 100 10 10 1e5 1000 1e4 1e7 1e6

Number of queries from top 50 addresses at root, 2013





Number of queries from each addresses

- Without TLD typos,
- There are 318 TLDs and their NS TTLs are 172800 and DS TTLs are 86400
 - They should be cached within 1 or 2 days
- If resolvers work well, they should send only 2 *
 318 + priming + root dnskey queries at most.
- However, there are 500,000 IP addresses which send over 1000 queries within 48 hours. Why?
 - They send both existing names and non-existent names



UDP transport analysis

Year	2011		2012		2013	
Data from	10 root		9 root		10 root	
Total	7,591,031	100%	8,989,786	100%	8,547,065	100%
EDNS0	2,340,543	30.8%	2,906,287	32.3%	3,572,804	41.8%
DO=1	2,018,839	26.6%	2,621,660	29.2%	3,283,728	38.4%
UDP checksum off	53,016	0.7%	43,939	0.5%	45,099	0.5%

- In 2013, Number of UDP checksum off queries is 40,368,317, 0.145% of queries.
- Number of IP addresses which disables UDP checksum is small (45,099, 0.5%).
- EDNS0 support is spreading gradually



EDNS0 udp payload size

EDNICO			
EDNS0	Num of IP A	Queryratio	
size		Quel yludo	
4096	2,038,920	23.86%	58.73%
4000	900,829	10.54%	4.27%
2048	183,229	2.14%	0.59%
1480	853	0.01%	0.57%
1460	661	0.01%	0.77%
1440	259	0.00%	0.54%
1280	35,816	0.42%	0.31%
1272	990	0.01%	0.66%
1232	630	0.01%	5.29%
1200	4,567	0.05%	0.10%
1024	1,710	0.02%	0.20%
512	78,256	0.92%	1.76%
No EDNS0	5,297,820	61.98%	25.83%

Number of IP address >= 1000

Or Queries > 0.5%

Seen at root, 2013

Payload size 4000 and 4096 are used widely.

Another values are seen between 512 and 65535

34.4% of IP addresses support 4000 or more UDP payload size



Comparison of Root and JP 48 hour data

	Start (UTC)	Number of unique IP addresses which send				
Year	Day / Hour	Root	DNSKEY	*.JP query to Root	. DNSKEY and *.JP to Root	
2011	Apr12 1200	7,591,031	14,092	1,648,335	7,869	
2012	Apr17 1200	8,989,786	43,782	1,346,736	18,858	
2013	May281200	8,547,065	269,390	1,502,877	55,659	

Year	Start (UTC) Day / Hour	JP	JP DNSKEY
2011	Apr12 1200	2,024,895	5,330
2012	Apr17 1200	1,850,157	14,160
2013	May281200	2,066,612	40,366



DITL 2013 IP address coverage

Root (qname *.jp): 1,502,887 (71%)

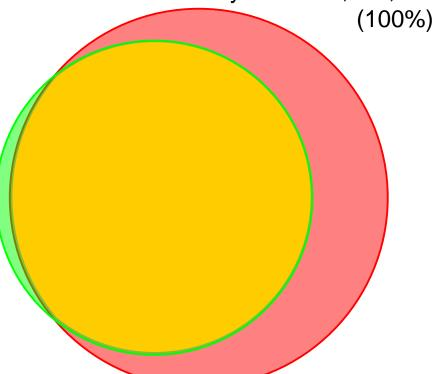
JP: 2,066,612 (98%)

Intersection(JP∩Root): 1,460,968 (69%)

Only in JP: 605,644 (29%)

Only in Root: 41,919 (2%)

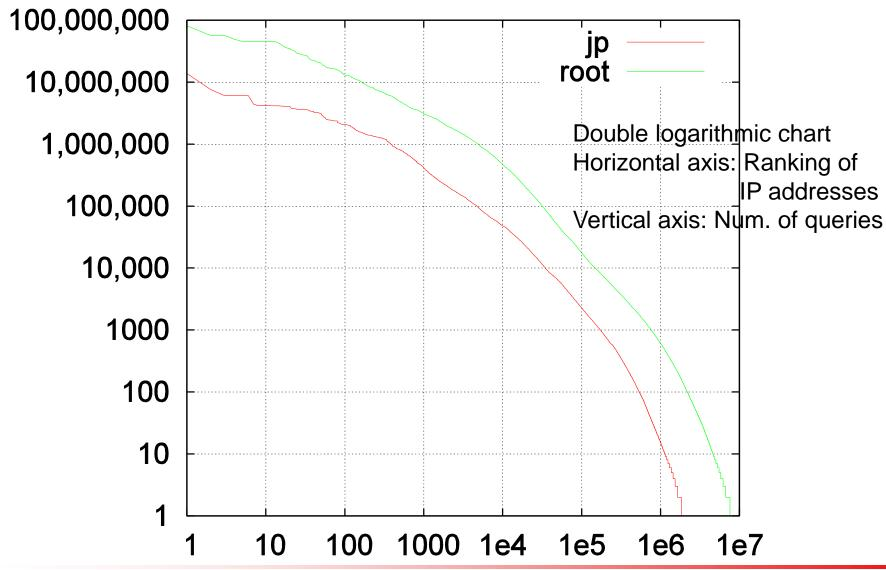
Total = Root + Only in JP = 2,108,531



- •Compared IP addresses seen at JP and Root, 2013, 48h data,
- •JP and Root (qname *.jp) dataset shares 1,460,968 IP addresses
- •If JP DNS servers receive most of queries (98% of addresses), DITL-2013 data coverage may be 71% of all IP addresses which interests JP domain name.
- •Rest, 29% of IP addresses may be seen at another root DNS servers

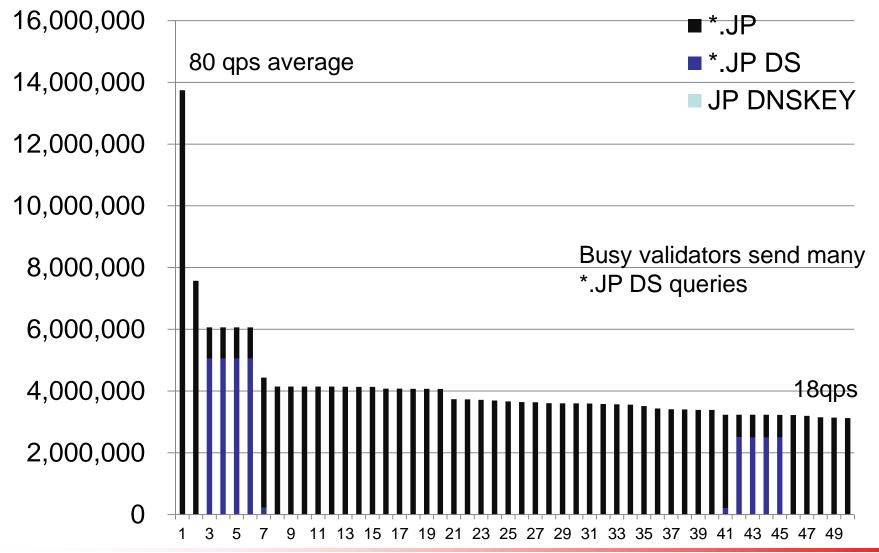
Number of queries sent from JPRS each address, 48 hours, 2013





Number of queries from top 50 addresses at JP, 2013







Conclusion

- 500,000 IP addresses send 1,000 or more queries to root DNS servers within 48 hours
 - One IP address send 81,261,512 queries
 - I cannot believe number of queries
- IP addresses which disable UDP checksum are very small (45,099)
- 41.8% of addresses support EDNS0 and 34.4% of addresses support 4000 octets payload size
- DITL-2013 data coverage may be 71%
- My analysis is not yet finished and not enough well.
 I'm continuing my analysis.
 - Qname and rcode analysis, per country, per AS analysis



Acknowledgements

DNS-OARC as the data source of Root dataset

Differences from my previous presentation



- Differences from IEPG Berlin material
 - http://www.iepg.org/2013-07-ietf87/4%20-%20IEPG-201307-fujiwara-02.pdf
 - Number of IP addresses which send RD=0/1 queries to root
 - Removed port number filter (previously, some source ports are ignored)
 - *.JP query to Root
 - Changed to allow RD=1 queries
 - JP RD0 at JP
 - Changed to allow RD=1 queries