📀 APNIC

DNS-OARC Workshop 25 July 2005 George Michaelson APNIC

RIR delegation reports and

address-by-economy measurements

ggm@apnic.net

Summary

- All RIR produce daily reports on resource allocations and assignments
 - Consistent format, single source for ASN, IPv4 and IPv6
 - Simple (CSV friendly) format common to all RIR
 - Easy to combine to a global view
- Provides overview of resources by
 - Economy of registration
 - Size of delegation
 - Date of delegation
- Please use them!
 - With caveats to applicability and accuracy...
- Extensions coming..

Centre Pacific Network Information Asia

'delegated' file format

- Produced daily
- Plaintext file, # comment, with external checksum and GPG signature files.
- Extensible by extra fields at end of line
 - Skip-fields to allow column-summing in spreadsheets etc
- Version tagged, with summary & range check data inline

2|apnic|20050725|13791|19850701|20050722|+1000

```
apnic|*|asn|*|2055|summary
apnic|*|ipv4|*|11345|summary
apnic|*|ipv6|*|391|summary
apnic|JP|asn|173|1|20020801|allocated
apnic|JP|ipv4|58.0.0.0|131072|20050106|allocated
apnic|JP|ipv6|2001:200::|35|19990813|allocated
```

Delegated file location(s)

ftp://ftp.<rir>.net/pub/stats/<rir>/delegated-<rir>-latest

ftp://ftp.apnic.net/pub/stats/apnic/delegated-apnic-latest

- We mirror each other, but its best to fetch from the source.
 - URL form is consistent at all RIR
- 'current' is the head file,
 - archive rolled to yyyy-mm-dd versions, compressed
- Also publish .md5 and .asc checksum/signatures in separate files.
- We make a fileset for IANA data
 - Completeness (pre-RIR direct allocations, reservations)
 - Shows downward delegation dates for Registry blocks
 - Ideally, would like IANA to publish themselves...
- Joint file production a candidate for NRO website

Caveats on Data

- Some dates are unreliable
 - Lack of data for sri-nic, ddn-nic, pre-RIR assignments.
 - Record updates can change apparent date
 - Splits, m & a, extension into reserve
- Some economy tags are unreliable
 - mis-marked (eg USAF Airbases overseas)
 - Transfers not completely documented
 - Increasing use of 'aggregate' codes EU/AP/ZZ
- IANA data is 'our view' of their data
 - Eg network 7.0.0.0/8 status is not well documented

Caveats on Applicability

- We believe size of resource is good
 Please report errors!
- We believe date of delegation is mostly good
 - Some Interpolated dates.
 - pre-RIR assignments, handed out in almost-linear order
 - Some missing data (IANA mainly)
- Economy is economy of <u>registration</u>
 - Nets can be used anywhere worldwide
 - Some agencies (eg IBM GSA) have extremely large global footprint with historically assigned nets

Some example ways to use

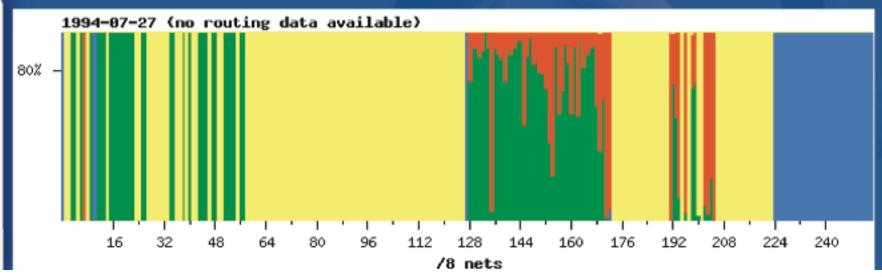
1. Timelines (resource by date)

- eg "The BGP movie"
 - Uses distinct generation versions of files
 - Semi-brute force approach
 - Combines BGP routing data
- How much resource is active today? Measures
 - Opportunities for inter-generation comparisons
 - 'rate of transaction' reports
 - Trends analysis..
- 2. Where did my packet come from?
 - Reverse-DNS query by economy
 - Applicable to logfiles, tcpdump data
 - First-approximation measure (see caveats)

APNIC VIC

Timelines

- Using the files as the prime data itself
- Little or no data analysis required
- Approx 100k records in 6 sources per day, spanning 1986-2005
- Sort & map delegations into 2-D barchart, one per day as .JPG
- Animate with overlays
 - Netpbm, ploticus, perl, sed, awk, sweat



Where did my packet come from?

- Reduce files to 'most aggregate' view by economy
 - Published state preserves individual delegations
 - Reduces 100k lines to ~ 35k lines
 - Sorted by prefix/length
 - (de-facto geographic address cloud) *don't go there...*
 - Include a catch-all ?? Unknown-economy code
 - Darknets and (as yet) untagged assignments
 - Sort data by address
- Apply Simple tape sort/merge algorithm across data, prefix list (Dijkstra, 1978)
 - Brute force, but sort cost amortized over repeat runs through data. Fast to run & re-run.
 - UNIX sort alg highly efficient: sorting data easy(ish)
- IPv4 Address not a good representation for sorting!
 - Convert to %03d padded numerals or HEX to sort

APNIC

Example: APNIC DNS reverse analysis

- 1 minute tcpdump samples every 15 minutes
- Data from mid-2002 to present
- 7 points of measure (4 primary, 3 secondary)
 - Not all sources present across timeline
- Complements logfile analysis, full packet capture

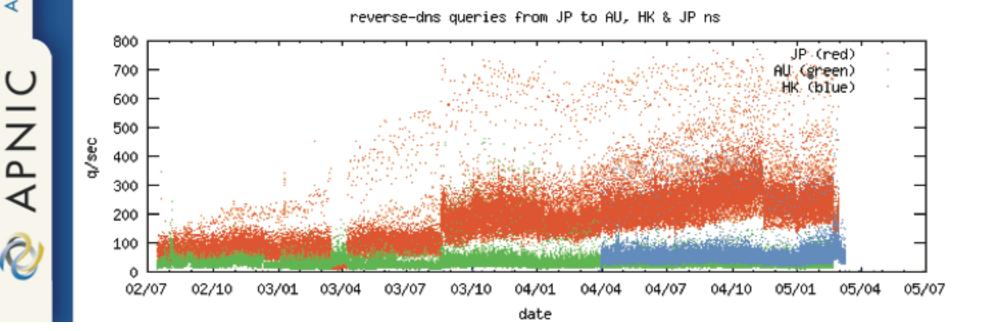
Queries from JP to AU/HK/JP

Clear preference for in-country NS

 High degree of high b/w IXP participation

 AU/HK mostly equal load

 Slight HK preference? (cable distance?)

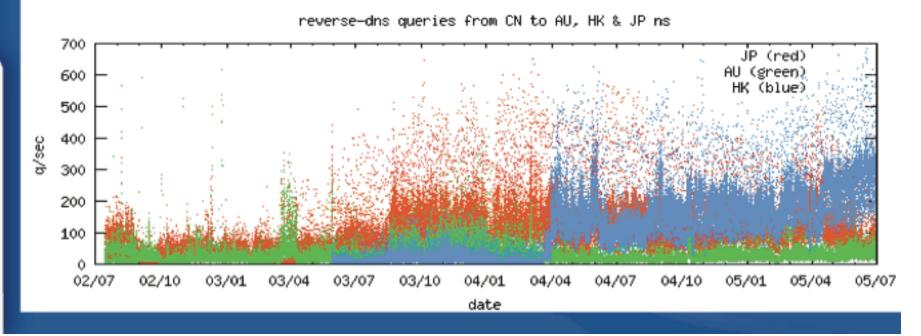


APNIC



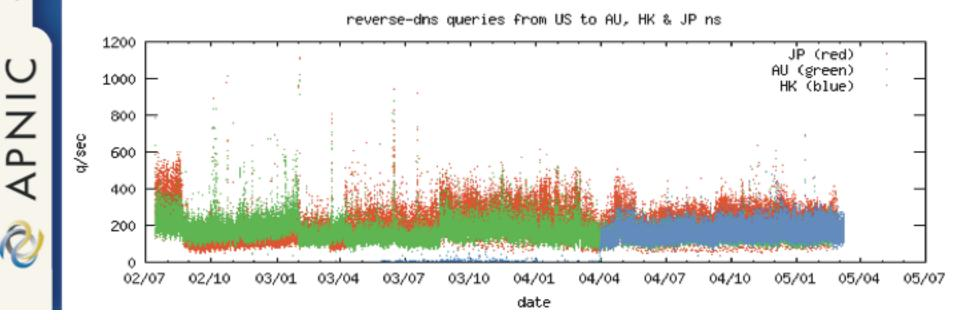
Slight preference for JP

 Until HK node fully commissioned
 HK seems to take load from both AU/JP
 Improved IXP participation?

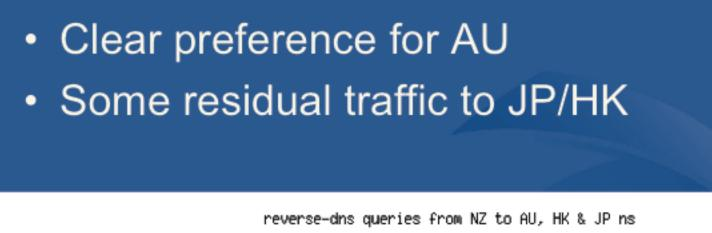


Queries from US to AU/HK/JP

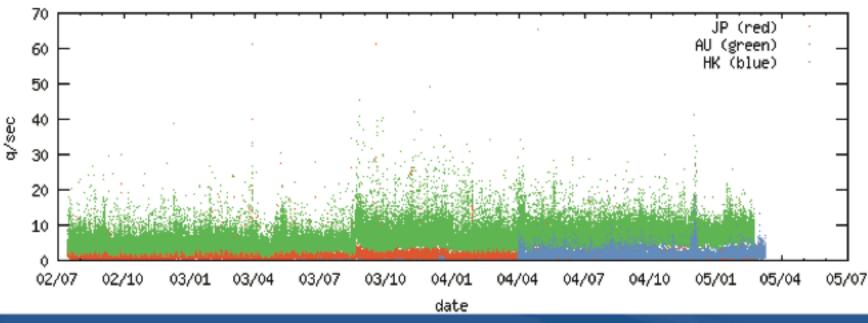
- Slight preference for JP, mostly equal load
- Secondary NS in US/NL serve most
 - (not graphed)
 - Other evidence suggests JP is fast for west coast networks.



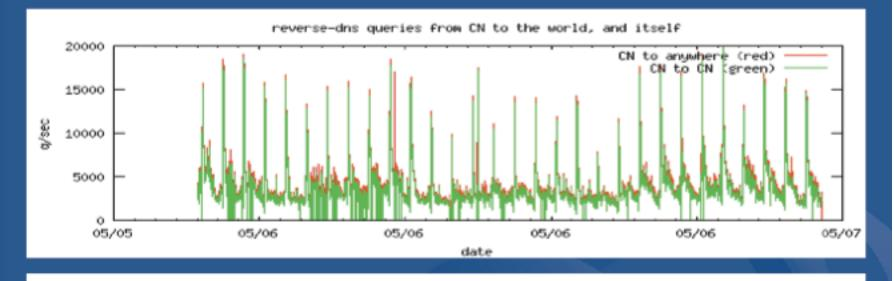
APNIC

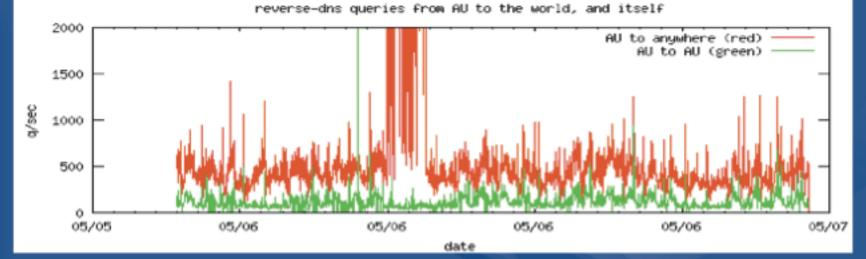


Queries from NZ to AU/HK/JP




Endogenous vs Exogenous DNS





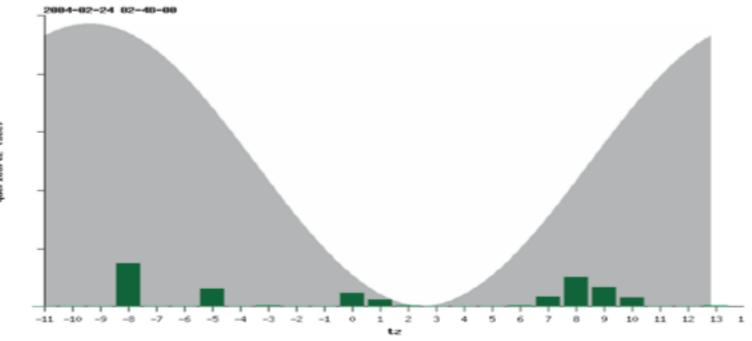
APNIC



Packets-by-Timezone

- Map iso3166 economy to GMT offset

 Not really applicable to US, CA, RU
 History plat (and an insets)
- Histogram plot (and animate..)



Observations

- Much DNS traffic is in-country
 - JP client looking up JP reverse
 - CN client looking up CN reverse
 - (seen on src, dst plots not shown here)
 - Effect of availability of in-language content?
 - Less extreme for english-language economies
- RTT selection alg seen to work
 - JP client preferences JP located NS
 - NZ client preferences AU located NS
 - CN shows cutover when new (short RTT) service available

Observations #2

- Everyone looks up US reverses..
 And the US/Europe looks up everyone
- 2 points of NS serve not graphed (yet)
 - Secondaries at ARIN, RIPE-NSS
 - Will shortly own an APNIC US hosted NS..
- Very little 'out of region' application of AP addresses

Not so true for US/EU delegated resources..

- Same technique applied to Root data
 - (OARC has plots for old H address)

- Hope to present work on more data 'rsn'

Asia Pacific Network Information Centre

Proposed Extensions to format

- Two new fields proposed:
 - 'Same allocation' marker
 - Using up disjoint space, assign separate elements as one 'atomic' event
 - Will help track assignment size behaviours
 - Still not a transaction log
 - 'Same entity' marker
 - Helps clarify how much address entities have
 - After M&A many leave pre-existing records untouched
 - Can now tag by 'real' owner
 - Can track re-request rate per entity

Customer/Economy Prefix-length data

- JP proposal at AMM Kyoto, to aid with resource consumption planning
 - Remove any identity of entities holding resource
 - Summarize prefix lengths of documented customer assignments by economy
- Proposed extension may adopt same file format with span fields (CSV compatibility)

Things to think about

- 'Not a transaction log'
 - Can inter-generation checks show rate of transactions?
 - Difference between date of file (change) and date of record in file
 - How to represent hand-backs explicitly?
- Finer-grained economy data missing
 - 'east coast USA vs west coast'
 - What about IBM GSA and other global entities?
 - Increasing use of non-ISO3166 codes
 - AP, EU (now semi-official)

Things to think about #2

- Cross check with BGP/Economy data
 Some differences expected
 - Differences may be interesting
 - Existing AS/Economy lists look 'dirty'
 - Casual checks show inconsistencies
 - Use RIR files as confidence check?
- Smarter processing methods
 - Tree based filters
 - No requirement for sorted input data
 - Fast lookup

APNIC